

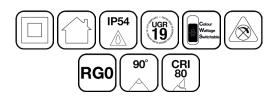


## BackLite CWS

## BACKLITEPROCWS™ IP54 CWS LED PANEL UGR19 1200X300MM 2CCT 3000/4000K

- Colour & Wattage Switchable IP54 high-efficiency LED Backlit Panel with optical pattern PMMA lenses engineered for even and uniform light distribution.
- Microprismatic diffuser provides excellent glare control with UGR <19.
- Suitable for installations in 15 and 24mm t-bar ceilings as well as ceiling suspension, surface mount or recess mount in plasterboard.
- Flicker-free non-dimmable LED driver pre-wired for simplified and fast installation.
- · 4 Wattage and 3 Colour Selections available for ultimate flexibility in every application.

Code	Version	Colour	Watts	Lumens	lm/W	UGR	CRI
LP157876	Non-Dimmable	3000 / 4000 /K	22 / 26 / 30 /34W	2772-4760lm	Up to 140lm/W	19	80





Warranties may be available on certain products as indicated in the product description and are valid from the date of purchase. The warranty is invalid in the case of improper use, installation in an unsuitable working environment, tampering or removal of the Quality Control date label. In the event of product failure during the warranty period it will be replaced free of charge, subject to the correct installation of the original product and subsequent return of the faulty unit. SWITCH LITE does not accept responsibility for any installation costs associated with the replacement of this product and reserves the right to alter specifications without prior notice.



## BackLite CWS

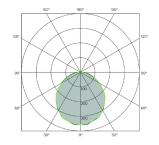
## BACKLITEPROCWS™ IP54 CWS LED PANEL UGR19 1200X300MM 2CCT 3000/4000K

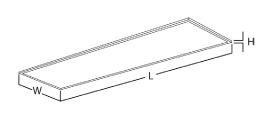
Specifications and Benefits				
Ingress Protection Rating	IP54			
IK Rating	IK07			
Operating Temperature Range	-10°C / +40°C			
Mounting Type	Recessed			
Certification	CE			
Protection Class	Class II			
Installation Location	Indoor			
Body Material	Aluminium			
Cover Material	PMMA			
Available accessories	N/A			

Photometric Specifications				
Lumens	22W - 2772 / /3080lm			
	26W - 3276 / / 3640Im			
	30W - 3780 / / 4200lm			
	34W - 42844760Im			
Efficiency	Up to 140lm/W			
Colour Temperature	3000 / 4000 /K			
Light Colour Definition	Switchable White			
SDCM	<3			
Beam Angle	90°			
CRI	>80			
Dimming Type	Non-Dimmable			
Distribution	Direct			

Technical Specifications			
Wattage	22 / 26 / 30 /34W		
Nominal Voltage	220-240Vac		
Frequency	50/60Hz		
Power Factor	>0.9		
Switching Cycles	>10,000		
Lifetime Hours	L70 B50 50,000hrs L80 B20 50,000hrs		
Insulation Coverable	NO		
Inrush Current	25A		

Logistic Details				
EAN / Barcode	3609640157876			
Product Weight	1750g			
Product Dimensions (ODxH / LxWxH)	1195 x 295 x 32mm			
Recess Depth	32mm			
Boxed Product Weight	2050g			
Boxed Product Dimensions (LxWxH)	335 x 1210 x 45mm			
Outer Carton Boxed Product Quantity	5 pcs			
Outer Carton Dimensions (LxWxH)	350 x 1225 x 250mm			





10/30/2024